Brochure

VIAVI OneExpert CATV

A full-featured handheld for technicians at any skill level

OneExpert[™] CATV helps field technicians fix problems right the first time. A technician-friendly interface and OneCheck[™] automated tests ease complex tasks with a simple dashboard that shows clear pass/fail results. And its future-proof modularity ensures years of use supporting CATV networks.

Comprehensive Tools Increase Productivity

We built expertise into OneExpert so that technicians at any skill level can quickly optimize performance. With a modular platform that adapts easily to rapidly changing technologies, OneExpert CATV is:

- Simple Auto channel identification eliminates channel plan build, maintenance, and deployment overhead and enables automated testing without the potential for channel plan related test failures
- Fast OneCheck uses powerful processing and exceptional speed to make more complete testing practical: a tech can run a comprehensive test, including MER and BER on all channels, in about a minute
- Powerful More intelligent, powerful algorithms running in the background while testing enables the meter to point out any problems and suggest next troubleshooting steps





Benefits

- Simplifies and speeds testing and troubleshooting
- Improves compliance and audit performance
- Reduces rework
- Turns any technician into an expert

Features

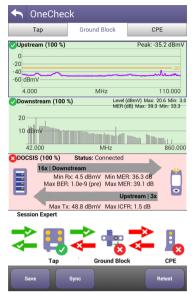
- Real-time channel identification eliminates the need for channel plans and plan-related errors
- 32x8 DOCSIS[®] 3.0, DOCSIS 3.1, WiFi, 1 Gigabit Ethernet capable, and TrueSpeed[™] option
- Field-exchangeable DOCSIS/RF module
- A unique dual-diplexer design supports 42/85 or 65/204 MHz networks
- WiFi 2.4/5 GHz, wireless personal area network, StrataSync™ enabled
- Simultaneous ingress and downstream testing
- Optional fiber scope and power meter
- Optional ISDB-T Module

Applications

- Troubleshooting QAM carriers/home networks
- Verifying WiFi in 2.4 GHz and 5 GHz networks
- Turning up business services
- Testing Gigabit DOCSIS services
- Installing PON/RFoG including inspection, power levels, and RF performance
- Optional IP video testing
- Optional home leakage testing



VIAVI Solution



OneCheck dashboard simplifies identifying RF issues





Fast and easy connectivity, optional fiber scope and power meter



High-Powered Simplicity Turns Every Technician into an Expert

With OneExpert, expertise is built-in. We took decades of testing experience and incorporated that knowledge in a way that makes every technician an expert with the simple press of a button. OneExpert simplifies a technician's decision-making process by focusing on three primary tests:

- OneCheck comprehensive and automated testing of ingress, downstream and DOCSIS with Session Expert[™] to help resolve problems
- DOCSISCheck[™] real-time analysis and powerful troubleshooting of upstream and downstream DOCSIS carriers and data services
- ChannelCheck real-time analysis and powerful troubleshooting of downstream carriers

Additional OneExpert test capabilities ensure technicians master any QAM, OFDM, PON/RFOG, IP video, businessservice, or home-network challenge. Its future-proof design adapts easily to rapidly changing technologies, assuring low total-cost-of-ownership.

AutoChannel™

To simplify the testing process and day-to-day maintenance, the AutoChannel feature automatically identifies and instantly builds correct channel plans for testing QAM, DOCSIS, and analog services. It eliminates the need for managers and supervisors to pre-build and configure the meter before a technician can use the instrument. It also eliminates the need for the technician to choose the correct channel plan for the part of the system that they are working on, saving time and reducing improper testing.

OneCheck™



Home environments typically require testing ingress on the upstream, downstream carrier quality, and DOCSIS performance.

OneCheck is a fast and comprehensive test at three demarcation points: the tap, ground block, and CPE. Initiating the test is simple. The technician chooses the test location, enters the current job or work order, and starts the test.

DuoPort[™] with PosiScan[™]



To help ensure that technicians properly connect their instruments and take valid ingress and downstream scans, OneExpert uses VIAVI exclusive DuoPort design with PosiScan. With DuoPort, one port scans ingress from the house while another port simultaneously tests downstream services. PosiScan increases compliance by making sure that a technician is properly connected to a unique home for each job before testing. This can dramatically reduce rework metrics by helping ensure that the technician scans the proper ingress.

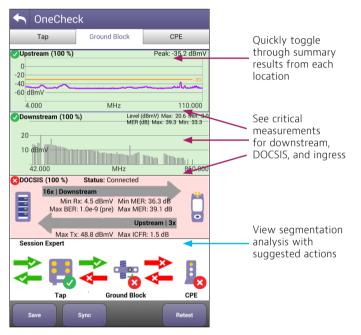




Technicians see improper connections before testing

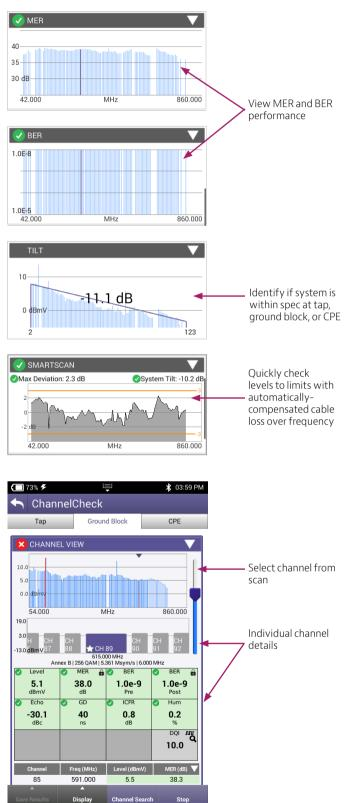
A Simple Dashboard and Drill-Down Details

The dashboard displays all critical parameters including worst carrier MER, maximum transmit level, and inchannel frequency response (ICFR) of upstream carriers. Progress bars indicate status and immediately show if tests are passing or failing. For drill-down details, tapping a panel such as downstream or DOCSIS displays all carrier line-test details for quick problem identification.




During any specific test, OneExpert simultaneously performs a powerful suite of additional tests in the background. By simply swiping through results, technicians can evaluate system wide performance including MER and BER across all channels, DOCSIS results (showing individual channel details), SmartScan results, and off-air ingress such as LTE carriers that are infiltrating the plant and causing problems.

Downstream Details



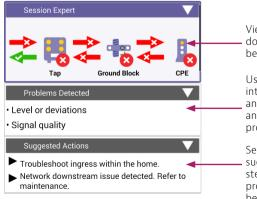
DOCSIS Details



Session Expert

Troubleshooting between demarcation points made easier

Session Expert is test location aware (tap, ground block, CPE) to help guide technicians to problems and ease troubleshooting between demarcation points. Built-in intelligence reduces learning time and helps resolve problems with less escalation or supervisor input.



View upstream and downstream status between locations

Use background intelligence to analyze test data and identify core problems

See prioritized suggested next steps to find and fix problems based on best practices

Session Expert Details

Session Expert leverages additional expertise and processing power to provide the technician with tools to help divide and conquer problems between the TAP, GB, and CPE. Background measurements like Posi-Scan are used to verify drop integrity.

(76%		_		
🔨 OneC	heck Sessi	on Exper	t	
Тар	Ground		CPE	Compare scans
				between the TAP
Ingress				and GB to see whe
				ingress occurs
0.0				
-20.0				
		1		
-40.0	A A	l.	1 1441 1	
Window	- Marchellours	Consideration of the second	and all and	
-60.0 dBmV				
4.000	М	Hz	110.000	Identify problems i
Тар	🗸 Peak:	-33.0 dBmV	/ 58.10 MHz	the drop between
Ground Bloc	k 🕜 Peak:	-35.6 dBmV	/ 97.17 MHz	the tap and ground
🗸 Drop Ana	alvsis			block
	Length - PosiScar		46.1 ft	
Tap First Reflec	•		2.9 ft	
Tap Longest Re			112.2 ft	
Ground Block Fi			2.9 ft	
Ground Block Lo				
			63.7 ft	
	Length (RG6 Loss	at 200 MHz)	63.7 ft 47.6 ft	
Estimated Drop Save Orop Ana	Length (RG6 Loss	_		
Estimated Drop Save Drop Ana Estimated Drop Tap First Reflect	Length (RG6 Loss Sync Ilysis Length - PosiScar tion	n	47.6 ft	
Estimated Drop Save Drop Ana Estimated Drop Tap First Reflect	Length (RG6 Loss Sync Ilysis Length - PosiScar	n	47.6 ft 46.1 ft	
Estimated Drop Save Drop Ana Estimated Drop Tap First Reflect	Length (RG6 Loss Sync Ilysis Length - PosiScan tion Length (RG6 Loss	n	47.6 ft 46.1 ft 2.9 ft	
Estimated Drop Save Orop Ana Estimated Drop Tap First Reflect Estimated Drop	Length (RG6 Loss Sync Ilysis Length - PosiScan tion Length (RG6 Loss 00 MHz	n	47.6 ft 46.1 ft 2.9 ft 47.6 ft	
Estimated Drop Save Orop Ana Estimated Drop Tap First Reflect Estimated Drop Signal Loss at 2 Estimated Drop	Length (RG6 Loss Sync Ilysis Length - PosiScan tion Length (RG6 Loss 00 MHz	1 at 200 MHz)	47.6 ft 46.1 ft 2.9 ft 47.6 ft 1.4 dB	Compare
Estimated Drop Save Orop Ana Estimated Drop Tap First Reflect Estimated Drop Signal Loss at 2 Estimated Drop	Length (RG6 Loss Sync Ilysis Length - PosiScan tion Length (RG6 Loss 00 MHz Length Delta	1 at 200 MHz)	47.6 ft 46.1 ft 2.9 ft 47.6 ft 1.4 dB	measurements
Estimated Drop Save Save Drop Ana Estimated Drop Tap First Reflect Estimated Drop Signal Loss at 2 Estimated Drop X Downstree Min Level	Length (RG6 Loss Sync lysis Length - PosiScar tion Length (RG6 Loss 00 MHz Length Delta eam Compariso Tap -10.4 dBmV	a a at 200 MHz) OR GB -122 dBmV	47.6 ft 46.1 ft 2.9 ft 47.6 ft 1.4 dB 1.5 ft CPE -10.5 dBmV	measurements side-by-side
Estimated Drop Save Save Drop Ana Estimated Drop Tap First Reflec: Estimated Drop Signal Loss at 2 Estimated Drop X Downstree Min Level Max Level	Length (RG6 Loss Sync Ilysis Length - PosiScar tion Length (RG6 Loss 00 MHz Length Delta team Compariso Tap -10.4 dBmV 28.2 dBmV	a at 200 MHz) on GB -122 dBmV 27.6 dBmV	47.6 ft 46.1 ft 2.9 ft 47.6 ft 1.4 dB 1.5 ft CPE -10.5 dBmV 25.1 dBmV	measurements side-by-side between TAP, GB,
Estimated Drop Save Save Drop Ana Estimated Drop Tap First Reflec Estimated Drop Signal Loss at 2 Estimated Drop X Downstree Min Level Max Level Min C/N	Length (RG6 Loss Sync Ilysis Length - PosiScar tion Length (RG6 Loss 00 MHz Length Celta eam Compariso Tap -10.4 dBmV 28.2 dBmV 34.7 dB	on GB -12.2 dBmV 27.6 dBmV 34.5 dB	47.6 ft 46.1 ft 2.9 ft 47.6 ft 1.4 dB 1.5 ft CCPE -10.5 dBmV 25.1 dBmV 35.0 dB	measurements side-by-side
Estimated Drop Save Save Drop Ana Estimated Drop Tap First Reflec: Estimated Drop Signal Loss at 2 Estimated Drop X Downstree Min Level Max Level	Length (RG6 Loss Sync Ilysis Length - PosiScar tion Length (RG6 Loss 00 MHz Length Delta team Compariso Tap -10.4 dBmV 28.2 dBmV	a at 200 MHz) on GB -122 dBmV 27.6 dBmV	47.6 ft 46.1 ft 2.9 ft 47.6 ft 1.4 dB 1.5 ft CPE -10.5 dBmV 25.1 dBmV	measurements side-by-side between TAP, GB, and CPE to speed to technician analysis time and reduce
Estimated Drop Save Save Drop Ana Estimated Drop Tap First Reflect Estimated Drop Signal Loss at 2 Estimated Drop X Downstree Min Level Min Level Min Level Min C/N Max Hum	Length (RG6 Loss Sync Lysis Length - PosiScar tion Length (RG6 Loss 00 MHz Length Class 00 MHz Length Delta tam Compariso Tap -10.4 dBmV 28.2 dBmV 28.2 dBmV 34.7 dB 0.8	n at 200 MHz) ON GB -122 dBmV 27.6 dBmV 34.5 dB 0.8	47.6 ft 46.1 ft 2.9 ft 47.6 ft 1.4 dB 1.5 ft CPE -10.5 dBmV 25.1 dBmV 35.0 dB	measurements side-by-side between TAP, GB, and CPE to speed u technician analysis
Estimated Drop Save Save Drop Ana Estimated Drop Tap First Reflect Estimated Drop Signal Loss at 2 Estimated Drop Signal Loss at 2 Estimated Drop Min Level Min Level Min Level Min Mer Max Mer Max BER (Pre)	Length (RG6 Loss Sync Ilysis Length - PosiScar tion Length (RG6 Loss 00 MHz Length Delta exam Compariso Tap -10.4 dBmV 28.2 dBmV 34.7 dB 0.8 30.2 dB 4.2.0 dB 7.9e-4	on GB -12.2 dBmV 27.6 dBmV 34.5 dB 0.8 29.0 dB 41.8 dB 4.9e-4	47.6 ft 46.1 ft 2.9 ft 47.6 ft 1.4 dB 1.5 ft CPE -10.5 dBmV 25.1 dBmV 25.1 dBmV 35.0 dB 0.8 29.5 dB 0.8 42.0 dB 42.0 dB	measurements side-by-side between TAP, GB, and CPE to speed to technician analysis time and reduce
Estimated Drop Save Composition Save Composition Save Composition	Length (RG6 Loss Sync llysis Length - PosiScar tion Length (RG6 Loss 00 MHz Length Delta eam Compariso Tap -10.4 dBmV 28.2 dBmV 34.7 dB 0.8 30.2 dB 4.20 dB 7.9e-4 1.0e-7	C G B -12.2 dBmV 27.6 dBmV 34.5 dB 0.8 29.0 dB 41.8 dB 4.9.e4 1.0e-7	47.6 ft 46.1 ft 2.9 ft 47.6 ft 1.4 dB 1.5 ft CPE -10.5 dBmV 25.1 dBmV 25.1 dBmV 25.1 dBmV 25.1 dBmV 25.1 dBmV 25.1 dBmV	measurements side-by-side between TAP, GB, and CPE to speed to technician analysis time and reduce
Estimated Drop Save Composition Save Composition Save Composition	Length (RG6 Loss Sync Ilysis Length - PosiScar tion Length (RG6 Loss 00 MHz Length Delta exam Compariso Tap -10.4 dBmV 28.2 dBmV 34.7 dB 0.8 30.2 dB 4.2.0 dB 7.9e-4	n at 200 MHz) n GB -12.2 dBmV 27.6 dBmV 27.6 dBmV 34.5 dB 0.8 29.0 dB 41.8 dB 4.9e-4 1.0e-7	47.6 ft 46.1 ft 2.9 ft 47.6 ft 1.4 dB 1.5 ft CPE -10.5 dBmV 25.1 d	measurements side-by-side between TAP, GB, and CPE to speed to technician analysis time and reduce
Estimated Drop Save Composition Save Composition Save Composition	Length (RG6 Loss Sync llysis Length - PosiScar tion Length (RG6 Loss 00 MHz Length Delta eam Compariso Tap -10.4 dBmV 28.2 dBmV 34.7 dB 0.8 30.2 dB 4.20 dB 7.9e-4 1.0e-7	C G B -12.2 dBmV 27.6 dBmV 34.5 dB 0.8 29.0 dB 41.8 dB 4.9.e4 1.0e-7	47.6 ft 46.1 ft 2.9 ft 47.6 ft 1.4 dB 1.5 ft CPE -10.5 dBmV 25.1 dBmV 25.1 dBmV 35.0 dB 0.8 29.5 dB 0.8 42.0 dB 42.0 dB	measurements side-by-side between TAP, GB, and CPE to speed to technician analysis time and reduce
Estimated Drop Save Composition Save Composition Save Composition	Length (RG6 Loss Sync Length - PosiScan tion Length (RG6 Loss 00 MHz Length CRG6 Loss 00 MHz Length Delta tam Comparison Tap -10.4 dBmV 28.2 dBmV -10.4 dBmV 28.2 dBmV 34.7 dB 0.8 30.2 dB 42.0 dB 7.9e-4 1.0e-7 an Comparison	n at 200 MHz) n GB -12.2 dBmV 27.6 dBmV 27.6 dBmV 34.5 dB 0.8 29.0 dB 41.8 dB 4.9e-4 1.0e-7	47.6 ft 46.1 ft 2.9 ft 47.6 ft 1.4 dB 1.5 ft CPE -10.5 dBmV 25.1 d	measurements side-by-side between TAP, GB, and CPE to speed to technician analysis time and reduce
Estimated Drop Save Save Drop Ana Estimated Drop Tap First Reflect Estimated Drop Signal Loss at 2 Estimated Drop X Downstree Min Level Min Level Min C/N Max Hum Min Mer Max BER (Pre) Max BER (Post) X SmartSca	Length (R66 Loss Sync Lysis Length - PosiScar tion Length (R66 Loss 00 MHz Length OHTa tan Comparison 7.0.4 dBmV 28.2 dBm 28.2 dB 29.2 dB 20.2	at 200 MHz) at 200 MHz) GB -122 dBmV 27.6 dBmV 27.6 dBmV 34.5 dB 0.8 29.0 dB 41.8 dB 4.9 e-4 1.0 e-7 1.0 e-7 GB	47.6 ft 46.1 ft 2.9 ft 47.6 ft 1.4 dB 1.5 ft CCPE -10.5 dBmV 25.1 dBmV 25.1 dBmV 25.3 dB 29.5 dB 42.0	measurements side-by-side between TAP, GB, and CPE to speed to technician analysis time and reduce
Estimated Drop Save Save Drop Ana Estimated Drop Tap First Reflect Estimated Drop Signal Loss at 2 Estimated Drop X Downstree Min Level Min Level Min C/N Max Level Min C/N Max Hum Max Hum Max BER (Pes) Max BER (Pes)	Length (RG6 Loss Sync Lysis Length - PosiScan tion Length (RG6 Loss 00 MHz Length CRG6 Loss 00 MHz Length Delta tam Comparison 7 ap -10.4 dBmV 28.2 dBmV 34.7 dB 0.8 30.2 dB 42.0 dB 7.9e-4 1.0-67 an Comparison Tap 0.8	at 200 MHz) at 200 MHz) GB -12.2 dBmV 27.6 dBmV 34.5 dB 0.8 29.0 dB 4.18 dB 4.9e-4 1.0e-7 1.0e-7 GB 0.9 0.9 20.1	47.6 ft 46.1 ft 2.9 ft 47.6 ft 1.4 dB 1.5 ft CCPE -10.5 dBmV 25.1 dBmV 25.1 dBmV 25.0 dB 0.8 29.5 dB 42.0 dB 4	measurements side-by-side between TAP, GB, and CPE to speed to technician analysis time and reduce
Estimated Drop Save Save Drop Ana Estimated Drop Tap First Reflect Estimated Drop Signal Loss at 2 Estimated Drop X Downstree Min Level Min Level Min C/N Max Level Min C/N Max Hum Max Hum Max BER (Pes) Max BER (Pes)	Length (RG6 Loss Sync Lysis Length - PosiScat tion Length (RG6 Loss 00 MHz Length Delta cam Comparison -10.4 dBmV 28.2 dB 42.0 dB 7.9e4 1.0e7 an Comparison Tap 0.8 32.2 dB 42.0 dB 7.9e4 1.0e7 an Comparison Tap	at 200 MHz) at 200 MHz) GB -12.2 dBmV 27.6 dBmV 34.5 dB 0.8 29.0 dB 4.18 dB 4.9e-4 1.0e-7 1.0e-7 GB 0.9 0.9 20.1	47.6 ft 46.1 ft 2.9 ft 47.6 ft 1.4 dB 1.5 ft CCPE -10.5 dBmV 25.1 dBmV 25.1 dBmV 25.0 dB 0.8 29.5 dB 42.0 dB 4	measurements side-by-side between TAP, GB, and CPE to speed to technician analysis time and reduce

OneCheck Expert

Today's networks require certification on a regular basis. Requiring techs to test and record plant metrics from many different portions of the network. With OneCheck Expert the automated test sequence can be adapted to match the technician's needs, as a field/maintenance tech may have different test needs than a headend tech or an installation/service tech. OneCheck Expert simplifies the test/troubleshooting process by enabling as much repeatable testing and automation as desired along with highlighting pass/fail results.Highly configurable, the OneCheck Expert mode allows users to select all channels for testing as well as which metrics to test. DOCSIS test may also be configured to run completely with or without service tests. Additionally, if only the minimum two-way communication is needed, the test can be configured for modem ranging only.

DOCSISCheck

OneExpert simplifies DOCSIS service troubleshooting with automatic downstream DOCSIS channel identification and up to 32x8 bonded system operation. OneExpert harnesses parallel processing to provide multiple test results to the technician through a single interface. The user can simply swipe through the results to identify and eliminate physical layer and data layer problems.



Identify upstream and downstream bonding with highlighted key metrics

 Downstream testing — by testing all the carriers within a bonding group simultaneously, technicians can quickly identify if problems lurk in the physical layer. And OneExpert works with up to 5 different DOCSIS profiles to test different provisioning.

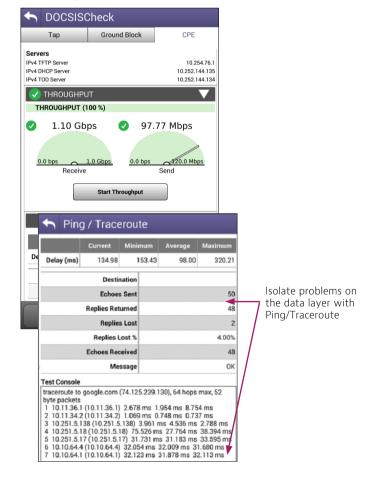


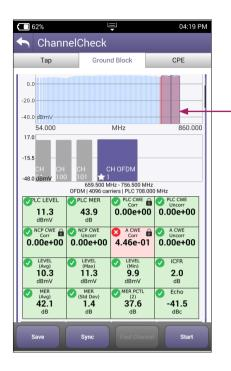
 Upstream testing — OneExpert is ready to test evolving return paths. It can automatically switch to an 85 MHz diplexer in expanded systems where operators can bond up to 8 upstream carriers.



View upstream ICFR for problem isolation and correlation with PNM tools

 Service testing — OneExpert tests throughput over DOCSIS up to 1 G.





Identify downstream OFDM carrier in the lineup

Downstream scan measurement requires no learning curve, same as DOCSIS 3.0 scan, but shows OFDM signal

Overall OFDM carrier performance metrics including best and worst case: simple pass/fail indications

MER over entire

OFDM channel

provides insight into why higher-tier

profiles are failing

Analysis of different

which profiles can

location

be supported at test

DOCSIS 3.1 Testing

With OneExpert, DOCSIS 3.1 testing is very intuitive. DOCSISCheck automatically identifies and locks on the 32 bonded QAM signals and the OFDM signal, so operation and results analysis is very similar to DOCSIS 3.0. Testing only the physical layer is inadequate to effectively analyze DOCSIS 3.1 performance. OneExpert uses a DOCSIS 3.1 chip set to test the service laver. enabling IP-related tests including throughput, codeword errors, and profile analysis.

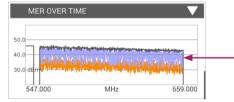
ChannelCheck

When problems arise that require live, real-time troubleshooting, ChannelCheck provides a powerful suite of tests that help track down tough intermittent issues without requiring a technician to have years of field experience. ChannelCheck automatically performs an extensive set of measurements and analysis to help technicians quickly identify the root cause, if the problem is something they should fix, or if it requires escalation.

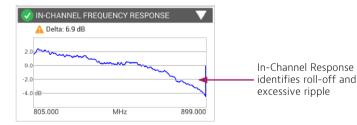


IP Data — Web and Speed Testing

Internet subscribers demand reliable connectivity and new applications require higher data throughput and network-delay time performance. OneExpert quickly tests internet connectivity using a built-in web browser. It tests data rates provided by DOCSIS with HTTP throughput for TCP/IP applications. Mature tests like IP ping delay are essential for real-time applications such as online gaming.



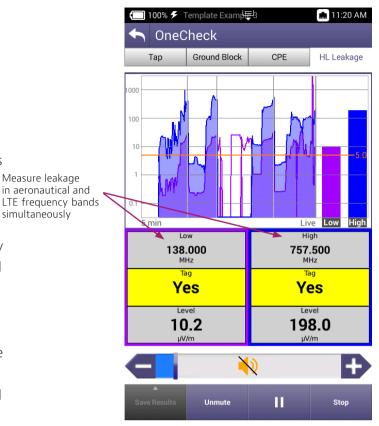
😕 PROFILE ANALYSIS 🛛 💎				
PROFILE	LOCKED	CWE (Corr)	CWE (Uncorr)	
A	YES	3.36e-02	0.00e+00	
В	YES	1.00e+00	0.00e+00	
С	NO			
NCP	YES	0.00e+00	0.00e+00	
PLC	YES	0.00e+00	0.00e+00	

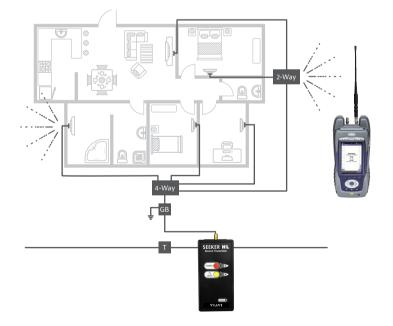




Home Leakage Testing

Installation and service technicians perform "pressure tests" on home networks to accentuate any breaches in RF shielding integrity that can enable ambient RF in the home to get into the closed network (ingress). The OneExpert CATV can be fitted with an antenna and a software option that enables it to receive signals leaking during a pressure test. The tech connects a hand-held Seeker HL (Home Leakage) transmitter to the drop at the tap or to the ground block to inject high level signals in the aeronautical and LTE frequency ranges. The tech then walks throughout the house and when a signal is detected the meter emits a tone that varies in pitch with the received field strength. This test is very effective in locating home network trouble spots, so they can be eliminated while the tech is there for installation or service. This saves the tech time in troubleshooting as it eliminates a time-consuming trial and error method.





Because the home leakage test is so essential, it's important to keep track of the results in the same way as other essential home network tests. The OneCheck test can now be configured to include the Home Leakage test and track any leaks and their corresponding field strength at both low and high frequencies as the tech moves through the house. If configured, this test result becomes required for compliance testing and is uploaded along with the other OneCheck test results when the data is synced with StrataSync.

ISDB-T Testing

An optional add-on module provides the OneExpert CATV with the ability to measure ISDB-T signals used in Japan for off-air video. The ONX incorporates basic power level measurements for ISDB-T within OneCheck and Channel Check. Detailed carrier analysis of ISDB-T signals in the ISDB-T Expert application measures the MER, BER, constellation, and detailed channel parameters of Layer A, B, and C. When the ISDB-T option is installed, OneCheck Expert and Channel Expert can be configured to include these signals and their associated results will be displayed with pass/fail indications.

Channel	(75	0.000 MHz)	http://www.viavisolutions.com/en
	Layer: A		Looking for our Optical Security and Performance Products w <u>Visit our OSP website</u>
MER 20.2 dB GI 1/16 Mode 3	BER 3.3e-3 Pre Segments 11 / 13 Modulation QAM64	BER 1.0e-9 Post CCR 7/8 Interleaver 2	VIAVI O
-30	il para george	đ.	Adapt. Transform. Thrive.

OneExpert web browser

Mobile App

The OneExpert iOS app speeds testing, letting technicians leave the test set plugged in at one location and run tests remotely from their iPhone or iPad.

Smart Access Anywhere

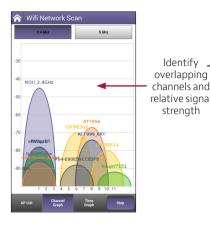
Now an option equipped ONX can be operated remotely whenever it has ethernet or WiFi internet connectivity. The connection is established from the ONX to the application running on a Windows, Android, or Apple device, and enables mutual visibility and control of the ONX.

WiFi

Wireless devices and networks are increasingly common in households. With WiFi Scan, technicians have wireless 802.11 a/b/g/n (2.4 GHz and 5 GHz) testing capability to view signal strength, secure set identification (SSID), configured channel, security, MAC address, and 802.11 protocol at the test location of each wireless network in the area. It also indicates whether a network is secure or vulnerable to security threats.

Table 1. IP data tes	ts
----------------------	----

IP Data Test	What It Tests	Why It Is Needed
User authentication	IPoE, PPPoE, IPv4, and IPv6	Customer service turn-up
Web browser	Connection to any website	Differentiates between network problems and web-server downtimes and isolates customer PC or mobile devices as points of failure
IP ping	Delay time through the network	Network delay is crucial, especially with high-interaction applications such as gaming
FTP/HTTP throughput	Upload and download rates	DOCSIS profile parameters such as IP, delay, and network aggregation issues, determine user- experienced data speeds



	51%	01:52 PM
	🏫 Wifi Network Scan	
	🗹 Graph all	
	jwifi	WPA-EAP
Identify	1c:6a:7a:83:33:70 Ch 1	-68 dBm
overlapping	Headend	WPA-PSK
	₩ 00:24:01:39:b3:59 Ch 9	-74 dBm
channels and	rrdwireless	WEP
relative signal	18:64:72:c5:43:e2 Ch 11	-58 dBm
strength	DSAM_Expo	Open 🖌
stiength	C0:3f:0e:61:75:b8 Ch 1	-65 dBm
	jvisitor	Open 🖬
	1c:6a:7a:83:33:71 Ch 1	-68 dBm
	tjg-prod	WPA-EAP
	88:75:56:b3:55:30 Ch 1	-83 dBm
	Headend2	WPA-PSK
	e0:91:f5:b1:07:e8 Ch 11	-84 dBm
	cgx-guest	Open 🖌
	88:75:56:b3:55:31 Ch 1	-82 dBm
	AP List Channel Time Graph Graph	Stop

Using a single WFED-300AC device, users can quickly visualize, optimize, and troubleshoot WiFi networks with BSSID, Channel, and Spectral views. BSSID view provides quick visibility into active wireless networks and identifies the least-crowded channel to use for an access point. Channel view finds the best channels for an access point byshowing utilization, noise, co-channel interferers, adjacent channel interferers, and an overall channel score for each channel. Spectral view shows damaging RF interference with a real-time spectral analyzer configurable by 802.11 band, channel, and channel width.

WiFi Test	What It Tests	Why It Is Needed
BSSID details	View information for a specific AP	Determine whether an AP is running in legacy mode or with outdated security settings
BSSID view	View all APs by channel	See the WiFi environment across 2.4 GHz and 5 GHz bands to visually determine crowded channels
Channel view	Displays channel utilization, noise, channel score, and best channels	Quickly determine the best channel for WiFi deployment and troubleshooting
Spectral analyzer	Real time 802.11 and non-802.11 spectrum	Locate interference sources such as Bluetooth devices and microwave ovens
Site Assessment Assistant	Works with WiFi Advisor to determine throughput of a WiFi system	TrueMargin™ is the measure of throughput in the actual environment

Table 2. WiFi tests

WiFi Test	What It Tests	Why It Is Needed
WiFi scan	WiFi access point (AP) station scan	Discover potential interfering networks (which could cause slow data transfer speeds), and locate weak spots in the WiFi signal to help optimize router location
WiFi AP	Connect OneExpert CATV via Ethernet cable to a router or residential gateway to configure as a WiFi AP (Ethernet bridge to WiFi)	Verify Internet connectivity, configure CPE, and run tests from mobile devices

WiFi Advisor

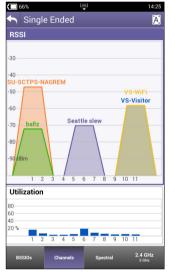
With support for the WiFi Advisor accessory on the OneExpert, technicians can evaluate wireless network performance seamlessly for both 2.4 and 5 GHz networks. With support for 802.11 standards a/b/g/n and ac, the ONX and WiFi Advisor combination make WiFi problem solving easier.



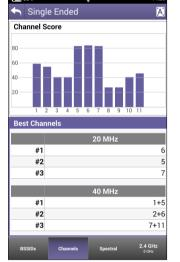
OneExpert CATV controls the WiFi Advisor for single-ended operation — troubleshoot common WiFi problems quickly



OneExpert CATV supports the WiFi Advisor for dual-ended operation whole-home performance testing optimizes AP placement, ensures resilient WiFi network installation, identifies sources of WiFi degradation, and educates/sets proper end-user expectations on real WiFi performance



RSSI view per channel



The test application identifies the best channel for WiFi service

WiFi Advisor SmartChannel Wizard

Optimize and troubleshoot home WiFi networks with WiFi Advisor SmartChannel Wizard, a simplified user interface on the OneExpert CATV. The wizard summarizes the KPIs and the health of the selected BSSID and the channel in which it resides. The summary will help novice uses and guide them to a resolution for each metric that is not optimal with practical optimization guidance. The Wizard sees beyond access point occupancies into the client detail of the entire customer network and the clients or any co-channelsharing networks. The test mode is accessible under "Single-Ended Troubleshooting."

BSSID/I Cha	SSID MAC			Green 5:43:E3 1 2.4 GHz
AP	То	p Talkers	Adja	cent
<mark>cgx-guest</mark> 88:75:56:B3:55:31 Cisco Systems, Inc Ch: 1		54g None	-71dBm Ir	1.0% nfra
Green		216n	-44dBm	1.8%
MaddoxHVAC		144n	-87dBm	0.0%
RF100-2		54g	-80dBm	0.5%
SRO		216n	-86dBm	0.1%
tjg-prod		144n	-72dBm	5.5%
VS-Visitor		216n	-82dBm	0.2%
VS-Visitor		216n	-86dBm	0.0%
VS-WiFi		216n	-72dBm	0.3%
	oise			4.7%
1	otal			11.7%
Summary	Devices	Trend		

Smart Channel	Wizard 🔀
SSID	Green
BSSID/MAC	18:64:72:C5:43:E3
Channel	1
Band	2.4 GHz
AP Si	ummary
Channel Width	20 MHz 🗸
RSSI	-44 dBm 🗸
Channel Utilization	22.5% 🗸
Noise	-92 dBm <mark>!</mark>
SNR	48 dB 🗸
Max PHY Rate	216n 🗸
802.11 Standard	b/g/n 🗸
Security Type	WPA2 🗸
Co-Chanr	el Devices
APs	14 !
Stations	2 🗸
Legacy Equipment	2 !
Adjace	nt Devices
APs	1 🗸
Stations	0 🗸
Legacy Equipment	0 🗸
Summary Devices	Trend

Coverage Expert

Installers and Service Techs need to ensure good signal coverage, quickly fix any dead spots, and close out the call. The new VIAVI WiFi Coverage Expert helps you locate trouble spots inside and outside the home.

- When noise interference blocks the signal, or the signal strength is weak, the wizard advises adding an extender to that location.
- If available air time is low due to competition from neighboring networks, then the Coverage Expert will detect congestion and advise a channel change is necessary.
- Occasionally poor coverage in a room is due to physical signal blockage from building materials, and a device might need to be wired-in. VIAVI WiFi Smart Channel Wizard provides KPI measurements enabling the tech to see and understand the issue.

Customers often have old, out of use devices such as old gaming platforms and abandoned APs clogging up available air time. These aging client devices with slow WiFi standards need to be detected and eliminated or turned off when not in use to optimize WiFi performance. The new locator feature will help you find legacy devices with a beeping alarm that becomes louder and faster as you approach the legacy device.



Consolidate Your Test Investment

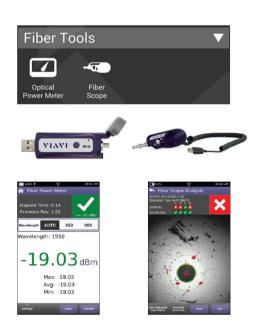
WiFi Advisor is fully integrated with the OneExpert broadband to the home test platform. This power combination allows you to test fiber, cable and the home WiFi network. The flexible VIAVI platform architecture helps customers maximize their overall investment in broadband to the home test tools. There are two ways you can consolidate your toolset and minimize both OpEx and CapEx:

- Control a single WiFi Advisor from OneExpert to do BSSID, Spectral, and Channel View testing—this lets you avoid purchasing a separate tablet device to host the WiFi Advisor application and reports because OneExpert hosts it
- Conduct two-ended testing with a single WiFi Advisor, a tablet, and OneExpert—this eliminates the need for two WFEDs

Fiber

Broadband CATV networks and broadband triple-play services often rely on fiber networks. For point-topoint fiber installations such as FTTC or business connections, field technicians can use the OneExpert CATV together with the VIAVI MP-60 or MP-80 USB optical power meter (OPM) to ensure that fiber cable attenuation meets system requirement performance and is ready to survive network aging and environmental impacts. In combination with a VIAVI SmartPocket optical laser source (OLS), the OneExpert CATV equipped with an MP-60 or MP-80 OPM can automatically perform optical link loss measurement at different wavelengths—resulting in a faster and more comprehensive fiber test.

Using the P5000i optical fiber scope, technicians can test the #1 cause for troubleshooting in optical networks—contaminated fiber connectors. The P5000i provides pass/fail analysis based on userselectable acceptance profiles.



OneExpert integrates seamlessly with VIAVI optical power meters and fiber microscopes

Table 3. Fiber Tests

Fiber Test	What It Tests	Why It Is Needed
Optical	Pass/fail against a	Contaminated fiber
fiber scope	predefined profile;	connectors are
	includes dual	the #1 cause for
	magnification	troubleshooting in
		optical networks
Optical	Optical power level	Optical loss must
power level	with pass/fail and	be within budget
	reference values	at ONU site

OneCheck Fiber

OneCheck Fiber enables assurance with step-by-step processes for mistake-proof fiber installations. With each step a clear pass/fail indication is given. Automate fiber inspection with p5000i, and incorporate simplified OTDR measurements with events listed in an easy-toread diagram. All test results are tied to workorders for easy job submittal and reporting in StrataSync, helping you get the job done correctly the first time.

OneCheck Fiber tests can include: fiber scoping to ensure clean, reliable connections; optical power level measurements to ensure that the network is working according to design up to the home demarcation point; and OTDR tests to characterize the fiber as provided to the subscriber, or to troubleshoot.



Clear pass/fail

indicator for each step





Automated inspection eliminates mistakes

Simple SmartOTDR diagram — no need to interpret traces

SmartID

Sweep the full 1.6 GHz frequency range for performance verification and troubleshooting in two-ended tests. The devices can be used to test a coax network and locate splitters or impairments. The results are intuitively displayed in a frequency response graph, qualification summary, and details for each path tested, including an ingress analysis result for each probe.



TrueSpeed

Broadband IP networks and their throughput speeds are non-deterministic and their behavior is unpredictable. OneExpert CATV with TrueSpeed provides a standardized RFC-6349 speed test to measure the throughput at the TCP application layer just as a user would experience it. Other methods, such as FTP upload/download, cannot accurately test ultra-fast broadband rates.



OneExpert CATV TrueSpeed throughput test

Table 4. TrueSpeed tests

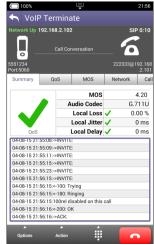
TrueSpeed Test	What it Tests	Why is it Needed?
Actual rate	Actual achieved	Measure
(up/down)	TCP throughput	throughput
		as customers
		experience it at
		the application
		layer
Ideal rate	Baseline for	Provides a
up/down)	achievable TCP	baseline for an
	throughput	ideal-expected-
	without physical	TCP throughput
	layer overhead	based on the
	-	physical layer rate
TCP efficiency	Ratio of	A large
	Successful TCP	throughput isn't
	transmitted	very useful for
	without	the customer if a
	retransmission	lot of IP packets
	to the total TCP	need to be
	transmitted.	retransmitted
Round trip time	Baseline round-	Calculate the
(RTT)	trip delay	bandwidth delay
	measurement	product (BDP) to
		identify impact of
		RTT to network
N 4	Test estimised	throughput
Maximum	Test-optimized	Per RFC-4821
segment size	segment size	to ensure
(MSS)	to achieve	that the TCP
	maximum	payload remains
	throughput	unfragmented
	speed	and unnecessary
		IP overhead is
		avoided

VolP

The OneExpert CATV is the ideal test tool to quickly place VoIP calls and verify QoS via mean opinion score (MOS) values. An Ethernet interface tests VoIP anywhere in the access network, replacing the VoIP phone. The OneExpert also includes an Auto Answer mode in which the unit automatically responds to an incoming call. VIAVI provides a wide range voice decoding controls such as G.711, G.722, G.723, G.726, and G.729.

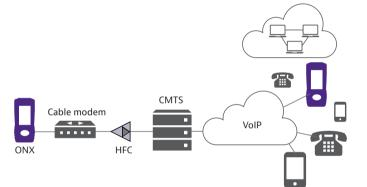
VoIP Test	What It Tests	Why It Is Needed
Service setup/ provisioning	Registration with gateway as a SIP VoIP client	User setup and server availability. VoIP clients and servers can have complex setups — preclude setup errors
Connectivity beyond signaling gateway	Placing test calls on and off network	Call connection from VoIP-to-VoIP and VoIP-to- public switched telephone network (PSTN)
Call quality	MOS, near- and far-end QoS with packet loss, jitter, delay, and R-Factor	Test how VoIP calls are transferred through the network and received at the customer premises





VoIP test selection

VoIP call summary



OneExpert tests VoIP throughout the IP network registration with gateway, test calls on and off the network, and measures near- and far-end IP QoS and MOS.

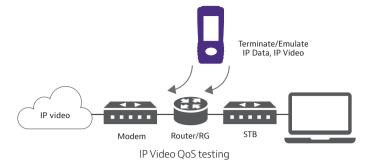
IP Video

OneExpert CATV can test multiple standard and highdefinition television (SDTV/HDTV) streams regardless of compression format (MPEG-2, MPEG-4p10/H.264, VC-1, and others) and automatically detects the stream type with the Broadcast Auto feature. The OneExpert CATV IP Video application allows for termination of the IP video stream anywhere in the access network using the Ethernet interface.

Key performance indicators for real-time protocol (RTP) lets the OneExpert CATV precisely measure network QoS and QoE.

IP Video Test	What It Tests	Why It Is Needed
IP video	Access to one or	Content might
stream	more SDTV or	come from
availability	HDTV streams	different
		sources; possible
		bandwidth
		limitations if
		more than one
		stream is active
Quality of	Key IP video	Easy-to-
service	performance	understand pass/
	indicators such as	fail metrics if IP
	jitter, loss, latency,	video is of good
	error indicator;	quality
	includes QoS	
	Expert to compare	
	performance	
	between two	
	streams	
Packet loss	Minimum distance,	Detailed analysis
analysis	maximum period,	on on Quality
	RTP loss and errors	of Experience
		impact
Rates analysis	Video, audio, and	Bandwidth
	data substream	consumption in
	rates	relation to total
	DID for video	available rates.
PID map	PID for video,	Availability of all stream
	audio, data	
		components

Table 5. IP video tests



86% 08:16 AM 👆 QoS Expert Active Streams Current Max 192.168.2.148 4 0 12.4 M 12.4 M 1 Stream Up Stream Up CNN BBC WORLD 239.35.50.9:10000 239.35.20.51:10000 MPEG2-TS/RTP/UDP MPEG2-TS/RTP/UDP Current Max ent 0 N/A Err Indicator 0 N/A 0.0 % 0.0 % Continuity Err 0.0 % 0.0 % 0.0 % 0.0 % Lost Packets 0.0 % 0.0 % 3 ms 3 ms litter 2 ms 3 ms N/A Latency N/A Pas Pass QoS Score Clear Stream 1 Leave Stream 1 Clear Stream 4 Leave Stream 4

OneExpert CATV IP Video — QoS Expert

Design Features

With the advent of cloud-based applications, touchscreen interfaces, and always-on, always-connected smartphones and tablets, instrument users have high expectations not only for usability, but also for seamless integration between their devices and the back office. OneExpert design takes all this into consideration to provide a test platform that helps technicians perform more efficiently and fix problems faster. It lets service providers invest in a long-term, open platform.

Upgradeable and Expandable

OneExpert accommodates continually evolving technologies. It includes a field-exchangeable module that offers a fast and simple way to manage, calibrate, and upgrade the RF/DOCSIS portion of the test unit. By simply removing six screws, the RF/DOCSIS portion can be sent for calibration, swapped out for a nextgeneration DOCSIS standard, or repaired/replaced for a lower total-cost-of-ownership.

Each DOCSIS/RF application module is individually calibrated without the mainframe. This lets operators swap, replace, or calibrate the important measurement section without sending back the entire unit.

Add-On Module Capable

In addition to the RF/DOCSIS application set, OneExpert works with add-on modules. This enables adding technologies in the future such as business-class Ethernet with Y.1564 and RFC.2544 with T1/PRI or OTDR modules. This flexibility addresses the needs of a diverse and ever-changing workforce.

Plant Maintenance Testing

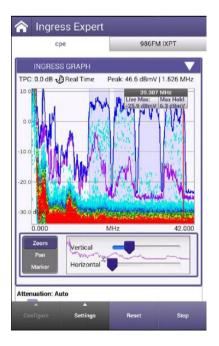
The OneExpert CATV model ONX-630 is designed to meet test challenges for HFC network maintenance technicians, including expert check and analyzer modes, and sweep analysis.

Expert Check Modes – Channel and DOCSIS

Expert modes enable techs to select configured templates to accommodate different test point types with loss compensation and specific limit plans related to the test location. The expert modes allow storage of measurement results for comparison with live data for troubleshooting.

Ingress Expert

A return spectrum heat map enables troubleshooting ingress in upstream channel bands [with UCDs (upstream channel descriptors) identified (mask)] as spectrum components with higher persistence appear with color variations in the display. The Hyper Spectrum mode allows upstream capture of impulse noise events with overlapping FFT without time gaps to avoid missing intermittent noise.



Ingress Expert reveals interference within active return carriers

Return Signal Generator with Loop-Back

A return signal generator with loop-back capability enables aligning/testing return path loss/gain/tilt with up to 8 CW or QAM carriers in the return band at user configurable frequencies and levels. The generated signal can be simultaneously measured on the OneExpert unit to test the characteristics of a local device.

Field View with Return Signal Generator

A clean return path is critical to high speed data performance in HFC networks. Return path noise and ingress issues are a primary concern in cable networks, and technicians spend much time testing and troubleshooting. Since noise from the field is cumulative back at the headend, having visibility of the headend's total noise while out in the field gives techs a better understanding whether their efforts are making a positive impact to the network. Ingress/noise can be constant, or intermittent, presenting a couple of challenges:

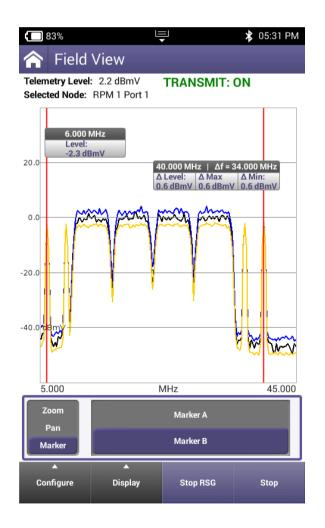
1. If ingress/noise is constant, and tech fixes an issue at a local test point, did that clean up the ingress/ noise received in the headend, or is there still another issue at some other point in the network?

2. If ingress is intermittent, and spectrum is clean, the tech doesn't know whether there is no ingress at this point, or the ingress isn't happening right now.

Ingress Scan or Ingress Expert modes enable techs to test upstream spectrum, but this provides visibility only at their local test point. Sometimes resulting in a timeconsuming, sometimes frustrating call to the headend to get an update on the node ingress/noise condition.

The Field View option for OneExpert CATV meters¹ enables techs to compare the local test point noise/ingress with what is being received in the headend. The meter displays headend upstream spectrum view as measured by XPERTrak PathTrak equipment, so techs see cumulative ingress coming from the field and reaching the headend. When performing ingress mitigation, the user in the field can quickly verify if actions being taken are helping or if additional effort is needed to reduce the ingress coming into the plant.

Working with the Field View's Return Signal Generator, the tech can transmit up to eight CW carriers simultaneously from the ONX and view them as received in headend/hub. Allowing techs to validate they are working the right node, check upstream path loss from the current location, and measure network losses at various frequencies. This simplifies testing and eliminates the need to contact headend personnel to get a level reading.

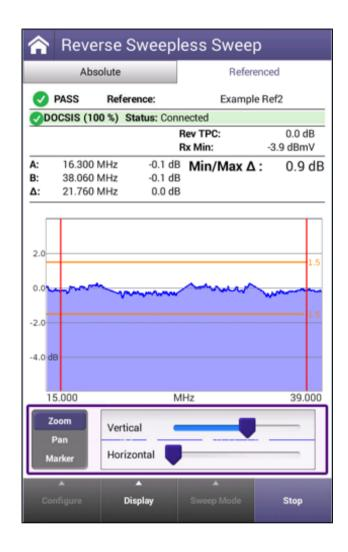


Sweep Analysis

The OneExpert ONX-630 is backward compatible with SDA-5500 and SDA-5510 sweep transmitters, enabling smooth migration to OneExpert sweep and DOCSIS 3.1 performance analysis capability. The headend/hub rack-mounted SCU-1800 Sweep Control Unit provides downstream sweep to 1.2 GHz and upstream sweep to 204 MHz on up to 16 ports (supports OneExpert CATV ONX-630 sweep). The 16 input ports on the SCU-1800 offer improved performance with less combining, an improved noise floor, lower costs, and reduced rack space through consolidation of sweep receivers. The OneExpert CATV ONX-630 coupled with new SCU unit can provide sweep to 1.2GHz. DSAMs operating on the same network are still compatible up to 1GHz. The touch-screen sweep display is easily toggled from portrait to landscape mode. The technician can toggle from absolute level mode to referenced sweep mode, to the alignment moe for guick view of tilt carriers. OneExpert's flexible design allows sweeping on existing infrastructure or expanded return bands up to 204MHz (or anywhere in between). Ideal for sweep testing in distributed access architecture networks, the Sweepless Sweep mode references existing carriers to provide a normalized sweep response for alignment and troubleshooting.

Reverse Sweepless Sweep Option

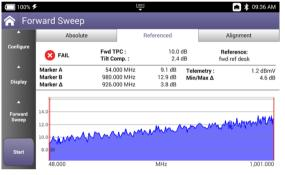
As the return path spectrum becomes more fully utilized, especially considering the deployment of wider OFDM-A channels, typical return path frequency response testing may become less practical. The Reverse Sweepless Sweep option analyzes the response between the ONX and CMTS to present the frequency response from the test point as seen by the headend (CMTS). This test mode provides a higher resolution response within the carrier.



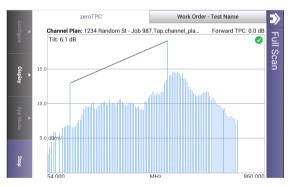
QuickCheck Expert Mode

Plant maintenance and headend techs now have a quick way to measure and verify all channel levels utilizing a known channel lineup. The Full Scan measurement allows users to easily verify that all channels are present, as compared to a previously stored channel plan, including a two channel Tilt measurement for aligning active devices. Out of limit or missing channels are indicated in red, making it quick and easy to see if there are any power level issues on all channels tested.

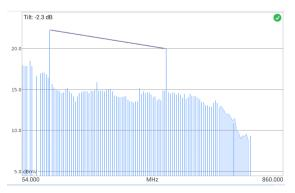
The QuickCheck Expert mode provides a fast and continuously updating Full Scan in landscape mode that can be switched to full screen with a "double tap."



Forward sweep referenced, in landscape mode



QuickCheck Full-Scan is displayed in landscape mode



Full screen display

StrataSync

Keeping track of test equipment inventory is typically a challenge for field operation groups. Asset management includes types of instruments, firmware versions, options, and automated test configurations that match standardized methods and procedures. The challenge increases every time a change occurs. Without a means to efficiently collect and analyze test data, valuable information about network health is missed.

StrataSync is a cloud-based, hosted solution that manages assets, configurations, and test data for VIAVI instruments to ensure they are all equipped with the latest software and installed options. It manages inventory, test results, and performance data from anywhere with browser-based ease—improving both technician and instrument efficiency. Operators can then leverage data from the entire network for results analysis and to inform and train the workforce.

There are many options for syncing OneExpert CATV with StrataSync including Ethernet, DOCSIS, or with WiFi (consider the many WiFi hotspots) when a data connection is established. Syncing on a consistent schedule becomes more important as techs are required to upload data to show that all tests for a service activation were performed and show that all tests passed. This provides confidence to the service provider that the installation was performed successfully, and in contractor situations helps to avoid bill-backs due to customer complaints post-installation.

StrataSync can be set up to automatically push configuration templates to new or reset OneExpert CATV meters. Any meter's configuration can be cloned to transfer to other meters via StrataSync. Channel plan exclusion zones can be configured to exclude the FM band or any other band that is not of interest, to avoid testing carriers that are not applicable.

Workforce management is more objective with StrataSync. Supervisors can verify compliance with methods and procedures, and will know which techs need coaching or further instruction. Trend analysis allows identification of problems like: incorrect test configurations or limits causing unnecessary retests; geographic clusters of failures that point to outside plant problems; workgroup-wide issues that may indicate a training deficit.

StrataSync provides insight into installation quality and trends, while enabling methods and procedures compliance verification. This leads to higher customer satisfaction as techs get the job done right the first time, reducing repeat visits.

Workflow

Utilizing StrataSync Workflow capability, each tech's meter can be updated with a day's workorders, enabling a tech to choose the workorder that matches the current task, perform the prescribed tests, and close it out with data uploaded for management – with a smooth, simple process. In OneCheck, indicators next to each test location show if test has been performed and the status, and an overall status is shown in the work order ID section of the screen.

StrataSync	What It Does	Why It Is Needed
Asset	Manages and tracks test instruments by	Eliminate time wasted on instrument setup.
management	displaying assets, modules, versions, and	Reduce repeats with correctly configured instruments.
	locations. Maintains accurate instrument	Improve results and reduce operating costs.
	configuration and setup. Provides	
	visibility into instrument usage.	
Data-result	Collects and analyzes results with	Access more data with centrally collected results for
management	centralized collection and storage,	better use. Speed problem resolution by sharing data
	secure visibility from anywhere, and	for faster troubleshooting. Drive compliance by tracking
	consolidated test data/ metrics.	and comparing technician performance.
Updates the	Informs and trains the workforce	Inform the workforce using a single source for
workforce	through alerts, release notes and	instrument status, new capabilities, and educational
	manuals, and a comprehensive	content. Improve performance with quick access to
	product-knowledge library.	training and troubleshooting information. Stay current
		with alerts for expiring warranties and
		overdue calibrations.

Table 6. StrataSync capabilities

Ordering Information

Descrip	otion	Part Number	Description	Part Number		
ONX-6	20 Packages		Home Leakage	ONX-CATV-SW-HL-LKG		
	Dual Diplexer		Software Option			
Basic	42/85 MHz	ONX-620D31-4285-1010-BAS	Bronze and Silver Warranty Extensions			
	65/204 MHz	ONX-620D31-6520-1212-BAS	Five-year warranty	ONX-CATV-SW-HL-LKG		
IPX	42/85 MHz	ONX-620D31-4285-1010-IPX	One calibration	SILVER-3		
	65/204 MHz	ONX-620D31-6520-1212-IPX	Five-year warranty	SILVER-5		
TSX	42/85 MHz	ONX-620D31-4285-1010-TSX	and two calibrations			
	65/204 MHz	ONX-620D31-6520-1212-TSX	Optional Accessories	1		
ONX-6	30 Packages		Replacement Charger	AC-CHARGER		
NTX	42/85 MHz	ONX-630D31-4285-1012-NTX	(no power cord)			
	65/204 MHz	ONX-630D31-6520-1212-NTX	Car Charger			
SWX	42/85 MHz	ONX-630D31-4285-1012-SWX	Replacement Fitted	ONX-CATV-STD-ACCY-KIT		
	65/204 MHz	ONX-630D31-6520-1212-SWX	Case	1010 00 1255		
Option	IS		Strand Hook			
TrueSpe	eed	ONX-TRUESPEED	Replacement 96 W/Hr Battery	UNX-CAIV-BAII-96WHR		
IP video)	ONX-CATV-IPVIDEO	Replacement screen			
DOCSIS 3.1 VoIP		ONX-CATV-SW-D31	protector			
		ONX-VOIP	(5 pack)			
MOS (re	equires VoIP	ONX-MOS	Large accessory bag,	ONX-CATV-DLX-ACCY-KIT		
softwar	re option)		fitted case,			
Forward	d Sweep	ONX-CATV-SW-FWD-SWEEP	12V adapter, strand			
Reverse	e Sweep	ONX-CATV-SW-REV-SWEEP	hook, Ethernet			
Reverse	e Sweepless	ONX-CATV-SW-	patch cord (1 m), extra			
Sweep		REVSWPLSSWP	hand strap			
Reverse	e alignment	ONX-CATV-SW-REV-ALIGN	MP-80 USB optical power meter	IVIP-80A		
Ingress		ONX-CATV-SW-INGRESS-EXP	MP-60 USB optical	MP-60A		
Return		ONX-CATV-SW-RSG	power meter			
generat			FI-60 live fiber	FI-60		
Return		ONX-CATV-SW-RSG-LOOP	identifier			
generat w/ loop			P5000i USB fiber	FBP-P50001		
HomeTI		ONX-CATV-SW-HOMETDR	scope			
	DR Software	UPG-ONX-CATV-SW-	WiFi Advisor standard	WFED-300AC		
Upgrad		HOMETDR	package			
StrataS						
	Home Leakage	TRI-LKG-HL-METER-KIT				
Test Kit						

Feature Matrix	(ONX-620			ONX-630		
			ONX	Bundle			
Feature		Basic	IPX	TSX	NTX	SWX	
OneCheck	Dashboard with ingress scan, downstream summary, DOCSIS summary, and Session Expert summary	-	•	-	-	-	
OneCheck details screens	Ingress scan — full graphic view	-	•	-	-		
OneCheck downstream	Full scan with channel details — level, MER, BER, C/N, Echo, GD, ICFR	•		-	-	-	
details	System view (max dB delta, max video delta)	-			-	•	
	Favorites						
	Tilt				Bundle NTX		
	Smart scan						
	MER graph — all channels						
	BER graph — all channels						
	Off-air ingress detection (downsteam ingress under carrier)	-		-	-	•	
OneCheck DOCSIS details	Downstream DOCSIS channel scan with channel details — level, MER, BER, C/N, echo, GD, ICFR	-	•	• •	-	-	
	Upstream DOCSIS channel scan with channel details — TX level, modulation type, ICFR		•	-	•	-	
	DOCSIS throughput						
	DOCSIS packet quality						
OneCheck —	Problems detected table						
Session Expert	Suggested actions table						
details	Ingress comparison between TAP and GB						
	Drop analysis between TAP and GB						
	Detailed downstream comparison between TAP, GB, and CPE	-		-	•		
	Detailed SmartScan comparison between TAP, GB, and CPE			•	•	-	
	Detailed Off-air ingress comparison between TAP, GB and CPE	•	•	•	-	•	
	Detailed DOCSIS comparison between TAP, GB, and CPE	•	•			•	
	Detailed DOCSIS service test comparison between TAP, GB, and CPE			-	-	•	

Feature Matrix			ONX-620	ONX-630		
			ONX	undle		
Feature		Basic	IPX	TSX	NTX	SWX
ChannelCheck	Full scan with channel details — level, MER, BER, C/N, Echo, GD, ICFR	-	-		•	
	DS Spectrum w/ Ingress under the carrier (7-channels wide)	-	-		•	
	System view (max dB delta, max video delta)	-	•	-		
	Favorites graph (up to 16 Ch)					
	Tilt					
	DQI over time					
	Level over time					
	MER over time					
	BER over time					
	Downstream in-channel response graph					
	SmartScan™					
	Constellation					
DOCSIS 3.1 testing	OFDM signal detection and identification in scan — automatic	Optional	Optional	Optional	•	•
	OFDM signal measurement	Optional	Optional	Optional		
	OFDM signal MER throughout channel band over time	Optional	Optional	Optional	•	-
	OFDM signal level variation	Optional	Optional	Optional		
	OFDM ingress under carrier analysis	Optional	Optional	Optional		
	PLC detection, lock status, level, MER, CWE	Optional	Optional	Optional		
	NCP lock status, CWE	Optional	Optional	Optional		
	Profile analysis — lock status, CWE	Optional	Optional	Optional		
	Bonding verification, SC-QAM and OFDM	Optional	Optional	Optional		
	Throughput testing to 1 Gbps or greater - DOCSIS & Ethernet	Optional	Optional	Optional	•	

Feature Matrix	K	ONX-620 ONX-630			(-630	
		ONX Feature Bundle				
Feature		Basic	IPX	TSX	NTX	SWX
DOCSISCheck	Downstream DOCSIS channel scan with channel details — level, MER, BER, C/N, echo, GD, ICFR	-	-	-	-	•
	DQI over time					
	Level over time					
	MER over time					
	BER over time with ES/SES					
	Downstream in-channel response graph					
	Upstream DOCSIS channel scan with channel details — TX level, modulation type, ICFR	-	-	-	-	•
	Transmit over time					
	DOCSIS upstream in-channel frequency					
	response graph					
	Speed Check — throughput					
	Packet quality — packet loss, round trip delay, jitter		•	•	•	
	Ping/trace route					
	Pass through modem RJ-45 port					
Ethernet testing	Ethernet					
	Speed Check — throughput					
	Ping/Trace route					
	FTP/HTTP upload/download					
	Web browser					
	VoIP SIP					
	VoIP MOS		Optional	Optional	Optional	Optional
	IP video		Optional	Optional	Optional	Optional
	TrueSpeed™		Optional	Optional	Optional	Optional
WiFi testing	WiFi - 2.4GHz and 5GHz					
Expert modes	Test point templates, custom limit plans and live/stored measurement comparisons				-	
	Channel Expert					
	DOCSIS Expert					
	Ingress Expert	Optional	Optional	Optional		
	Quick Check Expert	Optional	Optional	Optional		

Feature Matri		ONX-620	ONX-630			
			ONX	Bundle		
Feature		Basic	IPX	TSX	NTX	SWX
Return signal generator	Transmit up to 8 CW or QAM signals	Optional	Optional	Optional		
Return signal generator with loopback	Transmit and receive up to 8 CW or QAM signals with simultaneous power level measurements	Optional	Optional	Optional	-	•
Sweep testing	Sweepless Sweep™					
	Forward sweep				Optional	
	Reverse sweep				Optional	
	Reverse Sweepless Sweep™				Optional	Optional
	Reverse alignment				Optional	
Mobile app integ	ration					
Wireless personal	area network					
SmartID support	SmartID and SmartID Plus					
WiFi Advisor support	WFED-300AC; SmartChannel Wizard and Coverage Expert					-
Optical fiber scop	e support — P5000i					
Optical power me identifier	eter support — MP-60, MP-80, FI-60 Fiber		-	-	•	
HomeTDR		Optional	Optional	Optional	Optional	Optional
Home Leakage Test		Optional	Optional	Optional	Optional	Optional
OneCheck Expert	Configurable test process	Optional	Optional	Optional		
Field View with RSG	PathTrak Upstream spectrum view on ONX, including transmitted test signals				Optional	Optional
Digital Hum	Hum on QAM signals					

*DOCSIS is a trademark of CableLabs.

VIAVI Care Support Plans

Increase your productivity for up to 5 years with optional VIAVI Care Support Plans:

- Maximize your time with on-demand training, priority technical application support and rapid service.
- Maintain your equipment for peak performance at a low, predictable cost.

Plan availability depends on product and region. Not all plans are available for each product or in every region. To find out which VIAVI Care Support Plan options are available for this product in your region, contact your local representative or visit: <u>viavisolutions.com/viavicareplan</u>

Features

reatures									*5-year plans only
Plan	Objective	Technical Assistance	Factory Repair	Priority Service	Self-paced Training	5 Year Battery and Bag Coverage	Factory Calibration	Accessory Coverage	Express Loaner
BronzeCare	Technician Efficiency	Premium	\checkmark	\checkmark	\checkmark				
SilverCare	Maintenance & Measurement Accuracy	Premium	\checkmark	\checkmark	\checkmark	√*	\checkmark		
MaxCare	High Availability	Premium	\checkmark	\checkmark	\checkmark	√*	\checkmark	\checkmark	\checkmark



Contact Us +1 844 GO VIAVI (+1 844 468 4284)

To reach the VIAVI office nearest you, visit viavisolutions.com/contact.

© 2021 VIAVI Solutions Inc. Product specifications and descriptions in this document are subject to change without notice. oneexpert-catv-br-cab-nse-ae 30187614 905 0221